

NEW!

ENGINE

Model	: ISUZU AQ-6UZ1X
Туре	: Water-cooled, 4 cycle, 6 cylinders, line type, direct injection, turbocharger, intercooler, diesel engine
Power	: 362 HP (270 kW) @2000 rpm / SAE J1995 (Gross)
Max. Torque	: 1435 Nm @1500 rpm (Gross)
Displacement	: 9839 cc
Bore and Stroke	: ø 120 mm x 145 mm
This new engine	complies with the Emission regulations U.S. EPA Tier 4 Final and EU Stage IV

UNDERCARRIAGE

X Type Lower Frame Construction Pentagon Box Type Chassis			
Shoe	: 3 grouser		
No. Of Shoes	: 2 x 50		
No. Of Lower Rollers	: 2 x 9		
No. Of Upper Rollers	: 2 x 2		
Full Trackguard	: Complete		
Track Tensioning	: Hydraulic Spring Tensioning		

<u>CAB</u>

•	Wide	cab	and	easy	ent	trance	
	11	£ .:				and the	

 Use of six viscomount cabin mountings that dampen the vibrations
Cooled storage room
 Colourful, Easy to read TFT indicant monitor
 Glass holder, book and object storage pockets
Full automatic digitally air-conditioner
Overclass standarts on the visibility
Pool type flor mat
 Improved operator's comfort through versatile adjustable seat
Ergonomically redesigned cabin through relocated switch board, and re-styled travel pedals and levers
USB connected MP3 player
Easy to open the front sliding glass
Front and rear sun visor
Large storage areas
Height adjustable joystick
Improved seat to back angle
The height adjustable seat armrests
Opera Control System

TRAVEL AND BRAKERS

Travel	: Fully hydrostatic
Travel Motors	: Axial piston type
Reduction	: 3 stage planetry gear
Travel Speed	
High Speed	: 4,7 km/h
Low Speed	: 2,86 km/h
Max. Drawbar Pull	: 35.295 kgf
Gradeability	: 35° (%70)
Parking Brake	: Hydraulic multi disc type, integrated transmission

LUBRICATION

Centralized lubrication system is provided for lubrication all difficult-to-reach parts on the components, such as boom and arm

HYDRAULIC SYSTEM

Main Pump	
Туре	: Double variable displacement axial piston pumps
Max. Flow	: 2 x 370 L/min
Pilot Pump	: 29 L/min
Relief Valves	
Attachment	: 325 kgf/cm ²
Power Boost	: 355 kgf/cm ²
Travel	: 325 kgf/cm ²
Swing	: 300 kgf/cm ²
Pilot	: 40 kgf/cm ²
Cylinders	
Main Boom	: 2 x ø 170 x ø 115 x 1.650 mm
Stick Cylinder	: 1 x ø 190 x ø 130 x 1.870 mm
Bucket Cylinder	: 1 x ø 170 x ø 120 x 1.335 mm

OPERA CONTROL SYSTEM

<u></u>	
Automatic idling Selection of multi-language on control panel	 Overheat prevention and protection system without interrupting the work
 Improved fuel economy and productivity 	 Easy-to-use control panel and menus
 Automatical electric power-off 	Rear-view, arm-view camera (Optional)
Maximum efficiency by selection of power and work modes	Possibility to register 27 • different operating hours
Error mode registry and warning system	Anti-theft system with personal code
Hidromek Smartlink	Real time monitoring of operational
Automatic preheating	• parameters such as pressure, temperature,
 Automatical powerboost (Optional) 	engine load

SWING SYSTEM

Swing Motor	: Axial piston type integrated with shock absorber valves
Reduction	: 2 stage planetary gear box.
Swing Brakes	: Hydraulic multi disc type, automatic warnings
Swing Speed	: 8,4 rpm
	,

CAPACITY

Fuel Tank	: 655 L	Engine Oil	: 44 L
Hydraulic Tank	: 515 L	Swing Reduction	: 2 x 3,5 L
Hydraulic System	: 615 L	Travel Reduction	: 2 x 7,5 L
Radiator	: 55 L	Urea Tank	: 70 L

ELECTRICAL SYSTEM

Voltage	: 24 V
Battery	: 2 x 12 V x 165 Ah
Alternator	: 24 V / 50 A
Starting Motor	: 24 V / 5,5 kw

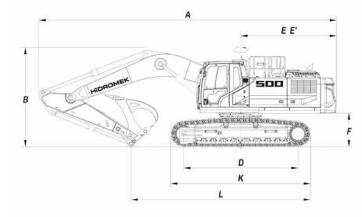
OPERATING WEIGHT Standard machine operating weight

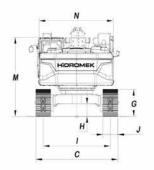
 Standard machine operating weight
 : 51.800 kg

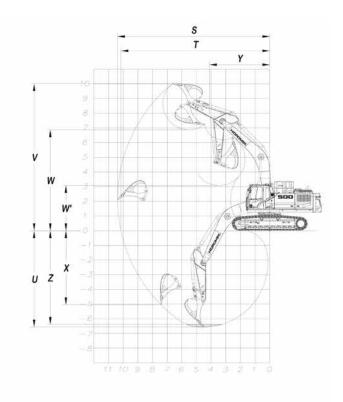
 Operational weight, complying with the ISO 6016 standards, includes full fuel tank, hydraulic system and other liquids, 75kg operator weight and standard equipped machine weight. Optional equipments are not included.

www.hidromek.com









GENERAL DIMENSIONS

Bo	om Dimension	*6.30	*6.300 mm	
Arr	n Dimension	*2.600 mm	2.900 mm	
A	- Overall Length	11.670 mm	11.740 mm	
В	- Overall Height (to top of boom)	4.280 mm	4.170 mm	
C	- Overall Width	3.50	3.500 mm	
D	- Idler Distance	4.40	4.400 mm	
Ε	- Counterweight Distance	3.88	3.880 mm	
Έ	- Turning Radius	3.91	3.915 mm	
F	- Upper Structure Ground Clearance	1.38	1.385 mm	
G	- Crawler Height	1.23	1.230 mm	
Н	- Minimum Ground Clearance	60	600 mm	
I	- Track Gauge	2.90	2.900 mm	
J	- Shoe Width	60	600 mm	
K	- Overall Length of Crawler	5.47	5.470 mm	
L	- Length Over Ground	7.590 mm	6.890 mm	
М	- Overall Height (to Top of Cab)	3.35	3.350 mm	
Ν	- Upper Structure Width	2.99	2.990 mm	

WORKING DIMENSIONS

Boom Dimension		*6.300 mm	
Arm Dimension		*2.600 mm	2.900 mm
S	- Maximum Digging Reach	10.770 mm	11.040 mm
T	- Maximum Digging Reach at Ground Level	10.490 mm	10.770 mm
U	- Maximum Digging Depth	6.480 mm	6.790 mm
۷	- Maximum Digging Height	10.520 mm	10.620 mm
W	- Maximum Dumping Clearance	6.940 mm	7.050 mm
W´	- Minimum Dumping Clearance	3.330 mm	3.030 mm
Х	- Maximum Vertical Digging Depth	4.470 mm	4.750 mm
γ	- Minimum Swing Radius	4.300 mm	4.360 mm
Z	- Maximum Digging Depth (2440 mm level)	6.300 mm	6.620 mm
* C+-	ndard		

Standard

DIGGING PERFORMANCE

Standard Bucket Capacity	3,2 m ³ (SAE)
Bucket Digging Force (Power Boost) ISO	26.100 (28.500) kgf
Arm Crowd Force (Power Boost) ISO	25.200 (27.600) kgf

* Standard





FACTORY - HEAD OFFICE Ahi Evran OSB Mahallesi Osmanlı Caddesi No:1 06935 Sincan / ANKARA / TURKEY Tel: (+90) 312 267 12 60 Fax: (+90) 312 267 12 39 www.hidromek.com

Notice: Hidromek has the right to modify the specifications and design of the model indicated on this brochure without prior notice.